

We trace our roots to 1937 as one of Korea's first large scale machine plant. Throughout time we have consistently delivered exceptional products and solutions.

DEVELON is a bold name that reflects our core ambition to continue developing onwards and leaving behind a positive footprint in our world. Moving forward, we seek to be part of our customers and partners' endeavor to build a better world.

# Powered by **Innovation**



develon-ce.com

©2024 HD Hyundai Infracore. All rights reserved. HDIPBE-01-2402

ertain specification(s) are based on engineering calculations and are not actual measurements. Specification(s) are provided for comparison purposes only and are subject to change without notice. Specification(s) or your individual Develon equipment will vary based on normal variations in design, manufacturing, operating conditions, and other factors. Pictures of Develon units may show other than standard equipment



# BRISK AND BRIGHT, NEEDS NO DECORATION

A Brisk Worker Who Prepares All the Way, The Versatile Instrument to Harmonize in Every Work To deliver a great performance, you need a powerful instrument. Structural balance, proper tension, preparatory tunning, right combination of durable material and craftmanship. DL250A-7M are formed based on functionality and performance. Whether to perform in fast rhythm or to end up on a long-term work, it will be the flexible instrument in a range of conditions.

DL250A-7M optimum usage ensures you to ideally prepare for daily operations on various duties. Dual line-up of mechanical and electronical engine gives you the further choices to fit your need. Available various attachments to be tuned into various field of works. It is the sum of our skills and understanding which continues Develon's legacy and make the most of it.

Finely tuned, especially robust and efficient, DL250A-7M is tightly stretched to perform at the highest level. Ready to bring you unparalleled productivity and efficiency.



#### A FLEXIBLE AND VERSATILE PERFORMER

Dual line-up of mechanical and electronical engine gives you the further choices to fit your need. Various attachments including high lift and counterweight option prepared for various field of works. Power, and athletic balance of Superior hydraulic system harmonized with features to work efficiently.

#### MEET WITH EFFICIENT FEATURES

Do more with less fuel. Working modes and power modes provided for constantly changing working conditions. Adjusts the mode depending on the situation, for either fuel efficiency or performance. Lock-Up function to fully and effectively deliver the whole engine power.

#### TO BE SHAPED IN LONG-LASTING FORM

DL250A-7M were developed with longevity front of mind. Obsessive engineering and countless tests have proved DL250A-7M's superior quality and durability to make an equipment you can count on to cope with the most demanding work environments. Its functional and intuitive in-and-out design delivers you comfort and total control.

# **WE ARE BACK** WITH NEW FEATURES

All the nice features of previous model bodily succeeded, even nicer things to come.

#### **CABIN VISIBILITY**

Improved visibility to the left and right bottom section of the front windshield for easy positioning of front wheels.

#### **INCREASED OPERATOR COMFORT**

The new spacious cab offers an operator-friendly environment with top-class all-round visibility. It centers around a high comfortable seat.

#### **ENHANCED COUNTERWEIGHT**

Reinforced standard counterweight with additional counterweight option

Offering 'preventive maintenance service' based on machine operating data. Providing an expert level consultation to dealers. Functioning as fleet management tool for the customers.

**DEVELON FLEET MANAGEMENT (OPTIONAL)** 

#### **NEW CLUSTER AND KEYPAD**

Intuitive gauge panel and keypad enable easy access to machine settings and maintenance data. All switches and operating mechanism integrated to improve operational convenience.

#### **ENHANCED LIS(LOAD ISOLATION SYSTEM)** (OPTIONAL)

LIS absorbs the impact with the movement of lifting arm, cutting off the shock not to be transferred to cabin and body. Enhancing the balance, productivity and operator comfort.

#### **NEW 8-INCH MONITOR FOR REAR-VIEW CAMERA (OPTIONAL)**

Large and bright LCD monitor to view rear surroundings for safe operation. Wide angle Rear-view camera integrated into the radiator grill, offering seamless design and protection.

#### LSD (LIMITED SLIP DIFFERENTIAL) (OPTIONAL)

Various axle option available for different terrain conditions to meet your needs.

#### STRENGTH AND INTELLIGENCE

With tremendous lift height and capacity, along with enough torque to bite into the toughest materials, Develon wheel loaders go a step beyond scooping, carrying and loading. It's your ticket to making harder work easier, longer days more enjoyable, and every minute more productive and profitable.



# THE FIXER IN ALL FIELD

# **Accelerate Your Productivity With Complete Solution, Almighty DL250A-7M**

DL250A-7M are a particularly versatile equipment, which is designed for all round performance. Two right opportunities with mechanical and electronical engines are available to further your choices. Featured with enhanced hydraulic system and powerful torque, with the perfect balance of maneuverability ensures you to handle any picky environment.

Perfect integration of power and intelligence. DL250A-7M s' intelligent automatic system is ready to help you



#### **FULL AUTO TRANSMISSION**

The electronic powershift transmission is particularly smooth. Gear ratios perfectly spaced to give optimal speed. Giving comfort and delivering excellent traction in every working condition. Built- in electronic controls enhanced productivity and durability. Transmission has three modes of operation, 'Manual', '1-4 Automatic', '2-4 Automatic'. 'Automatic' mode provides self regulative shift for all gears and 'Semi- Automatic' mode provides automatic option after the first acceleration and

#### **DEVELON ENGINE**

DL250A-7M give high performance through inhouse engine. Outputs of 127kw, one of the highest in class. High power and impressive torque range enables to precisely deliver the stable working speed. Reliable and robust mechanical engine provides high resistance to exterior contamination. Perfectly harmonized with the hydraulic system





#### LIMITED SLIP DIFFERENTIAL

The front and rear axles are fitted with limited-slip differentials as standard. This automatically ensures the maximum tractive effort and easy driving over soft and swampy ground. It also reduces the risk of skidding and prevents excessive tire wear.

#### **IMPROVED LIS (LOAD ISOLATION SYSTEM, OPTIONAL)**

In loaded traveling, the impact on the front could be transferred to the body, may give rise to equipment damage and driver uncomfortableness. LIS option absorbs tremor and minimizes swaying movement of lifting arm while the equipment carries the load. Ultimately enhancing the durability of front structure and operator's comfort.

#### **Z-BAR KINEMATIC**

Z-bar design is the best kinematic structure for bucket application. Maximum force can be transferred when bucket is parallel to the ground, resulting in high breakout force.

#### 1. AGGREGATE BUCKET (OPTIONAL)

Designed rehandling bucket lines to give faster and more efficient bucket fill. Fortified bucket options provided for handling aggregate material.

#### 2. ADDITIONAL COUNTERWEIGHT (OPTIONAL)

300kg additional counterweight can be assembled with standard counterweight. Increases tipping load of the machine to raise.

#### 3. HIGH LIFT ARM (OPTIONAL)

High lift arm is available in addition to standard arm to satisfy customers' various applications.

#### 4. QUICK COUPLER CONFIGURATIONS (OPTIONAL)

General purpose buckets or pallet fork are available in coupler configurations for quick and easy change between attachments.


#### **5. HYDRAULIC POWER STEERING**

The hydraulic power steering system ensures smooth steering even in the low engine speed ranges. Prepared with steering control valve.

#### **6. ADAPTIVE POWER MODE**

Three different power modes give you precise control over the powertrain. Adjust the mode depending on the working situation, for either fuel efficiency or performance, with only a few tabs.

















#### 1. REINFORCED BUCKET

The lower and side panels of the bucket have been reinforced with additional plates as standard. Reinforcement applied at both sides and at lower





#### 2. RADIATOR GRILL WITH STEEL STRUCTURE

The radiator grille with its aerodynamic steel structure increases air flow which facilitates cooling and the maintenance process.



#### 3. PROPELLER SHAFT

A protective cover has been installed to protect the oil seal from dust, foreign objects and premature wear. Robust steel suspension provides excellent transmission of power and ensures reliable stability.





#### 4. LARGE CAPACITY TRANSMISSION OIL COOLER

The large capacity transmission oil cooler ensures durable and stable operation of transmission.

#### **5. ORFS-ALL PORTS**

To ensure perfect oil tightness, all ports, are fitted with ORFS type. Even in the low pressure ports such as pilot line and pressure line are ORFS type.



Water separator in fuel to prevent engine damage. Large capacity forced air cleaner removes over 99% of airborne particles, reducing the risk of engine contamination and lengthen the cartridge change intervals.



#### **8. RADIATORS MOUNTED ON RUBBER MOUNTS**

Increased the length of front axle breather for

prevention of pollution from particle matter.

Added additional remote type axle breather

7. REMOTE AXLE BREATHER

on rear axle.

The radiators are mounted on rubber mounts to effectively with stand vibrations.



All key components meet the increased new quality standard. Applying Develon single platform, which verified in advanced market.





# THE AMBIENCE OF LUXURY SEDAN

# Technology and Luxury Distilled Into Simplicity

All details matter. Some of our best ideas are not from the high technology, but from deep understanding of our customers' work needs. A space of refinement, with authentic materials and craftsmanship featured to arouse your senses.

Simple and intuitive features to help you to center on important work. With functions and operating information minimalized into a intuitive gauge panel, enable you to focus on what you really need to see. Intelligent assist system and uncluttered design accentuates operator to concentrate on work without being distracted.

Enjoy sheer individuality, and luxury. Personal space with completely re-designed cabin interior with climate control systems, air suspension seat and various convenient features makes an outstanding comfort.

#### **SPACIOUS CABIN COMFORT**

Refined interior with enhanced legroom and extendable storage space guarantees a serene ride to you. A more orderly interior Equipped with high-class designed upholstery and thoroughly changed comfort accessories. This ensures operator to have a clear and uncluttered workplace at all times.















#### 1. ALL AROUND VISIBILITY

Improved visibility to the Left and right bottom section of the front windshield for easy positioning of front wheels.

#### 2. SMALL DETAILS ADD THE FEELING OF REFINEMENT

Operationally re-designed brake pedal and nonslip floor mat equipped. Heating and ventilation, Air conditioning system upgraded for pleasant environment. USB charger and sunglass case is also equipped for additional comfort. Rear sun visor is also equipped for UV protection.

#### 3. ERGONOMICALLY DESIGNED PEDAL

Ergonomically designed pedals placed at both ends. Pedal angle adjusted to relieve the pressure on ankle and joints, reducing fatigue and to lessen the load of operator.

#### 4. AIR CONDITIONING

The high performance of air conditioning system provides an air flow which is adjusted and electronically controlled according to the conditions. A double air filter protects the operator's environment.

#### **5. REAR VIEW MONITOR (OPTIONAL)**

Optional rear-view camera increases safety by giving visibility beyond operator's sight. Additional LED lighting system attached on each side for the clear identification.

#### **6. CENTRAL GAUGE PANEL**


A new gauge panel put essential information right in front of the driver. The compact central monitor clearly shows the perfect overview of the machine status and warning messages at a single glance.

#### 7. CONTROL LEVERS (OPTIONAL)

The control levers are very precise. Different options are available to match what the operator is accustomed to. Auxiliary hydraulic control is in operators' fingertips with the New Thumbwheel Joystick.

#### **8 STEERING COLUMN**

The steering column features both tilting and telescopic functions.



# ALWAYS THE WAY IT WAS, EASY MAINTENANCE

### **Keep Working, Keep Gaining**

Extended maintenance intervals increase uptime and reduce costs. DL250A-7M facilitate features for machine to operate in best condition at long intervals by ensuring short and easy maintenance procedure.

Features to allow you to get the most out of each working day. With helpful features including grouped filters and greasing points. Multiple hand rails and platforms offered for safe maintenance access, checks can be carried out faster and machine uptime will increase.

Thoroughly concentrate on your main work. We are there for you, always connected. Familiar and intuitive Develon Fleet Management provides you the operational data in an hourly cycle.

#### ΔΙΡ ΙΝΤΔΚΕ

Maintenance-free cyclone air pre-filter separates more than 99% of particles 20 microns in size and larger. Cleaning and cartridge replacement are only needed at long intervals. Extending the air filter's lifetime, the pre-filter also ensures better combustion and a longer engine lifetime.

#### SAFE ACCESS

To facilitate access and mobility on the machine, multiple platforms and hand-rails ensure that the operator always has a firm support to hold on to and 3-point contacts.















#### TRANSMISSION FILTER

Transmission filters located in easy reach. Like the rest of the machine's service components, can be checked from ground level.

#### **WATER SEPARATOR**

Water separator comes standard to allow the engine to perform at its' top condition regardless of fuel quality.

#### REMOTE GREASING LUBRICATION PORTS

Front pins can be lubricated from the outside of the machine. Enable to skip the unnecessary procedure of struggling to reach the unapproachable lubrication ports, including crawling under the machine.

#### **ENGINE OIL / COOLANT DRAIN PORT**

Remote type drain ports makes it easier to replace engine oil/coolant.

#### **HVAC FILTER ACCESS**

Heating, Ventilation and Air Conditioning system is positioned on the outside of the cabin for easier maintenance. Allowing quick replacement on filters and enhancing daily maintenance check easier.

#### **DEVELON FLEET MANAGEMENT (OPTIONAL)**

Upgraded Develon Fleet Management provides fuel consumption data, error code, parts replacement interval information. Via Develon Fleet Management, you can always monitor the operating data, anytime or anywhere. Optimized for routinely check to prevent machine troubles and down time.



# DEVELON FLEET MANAGEMENT Telematics Service (OPTIONAL)

#### **TELECOMMUNICATIONS** Data flow from machine to web





Terminal device is installed and connected to a machine to get machine data.



**TELECOMMUNICATION** 

DEVELON provides Dual mode (Cellular, Satellite) communication to maximize communication coverage



**DEVELON FM WEB** 

User can monitor machine status from DEVELON FM Web

#### **TELEMATICS SERVICE BENEFITS** Develon and dealer support customers to improve work efficiency with timely and responsive services

#### CUSTOMER

Improve work efficiency

- · Timely and preventive service
- · Improve operator's skills by comparing work pattern
- · Manage fleet more effectively

#### **DEALER**

Better service for customers


- · Provide better quality of service
- · Maintain machine value
- · Better understanding of market needs

#### DEVELON

Responsive to customer's voice


- · Utilize quality-related field data
- · Apply customer's usage profile to deveping

#### FUNCTIONS (WEB/APP) Develon Telematics Service provides various functions to support your great performance




Dump capacity









Operation hours



All models

· Fuel information





Fuel consumption

· Count of Work Cycle

Dump tonnage









**EXCAVATOR** WHEEL LOADER ADT **FUNCTION** Location GPS All models All models All models Geo-fence All models Operation hours Daily, Weekly, Monthly report All models All models Total operation hours Operation hours All models All models All models Operation hours by mode Preventive maintenance All models All models All models Maintenance parts by item replacement cycle All models Fault code / Warning All models All models Machine Warnings on Gauge Panel Fuel level Fuel information All models All models All models

N/A

· ADT Productivity

# **GLOBAL PARTS NETWORK**

#### **OUALITY-PROVEN MAIN COMPONENTS**

Develon provides fast and precise worldwide delivery of genuine Develon parts through its global PDC (parts distribution center) network.





#### **GLOBAL NETWORK**

The global network of the GPDC (Global Parts Distribution Center) maximizes its fill rate by making sure that each center is stockpiled with all the critical parts required for businesses in its area. The network also minimizes the time and costs required for parts delivery by positioning PDCs close to major markets around the world. Develon PDCs communicate with customers in their time zone, informing them that they are open for operation, and deliver parts to them as early as possible.

#### THE GLOBAL PARTS DISTRIBUTION CENTER NETWORK

PDCs had been set up as shown below, including Mother PDC in Ansan, Korea. The ten other PDCs include one in China (Yantai), three in USA (Atlanta, Seattle and Miami), two in Europe (Germany and the UK), one in the Middle East (Dubai), two in Asia (Singapore and Indonesia) and one in Brazil (São Paulo).



PDC **BENEFIT** 



**Distribution Cost** Reduction



**Maximum Parts Shortest Distance/** Fill Rate Time Parts Delivery





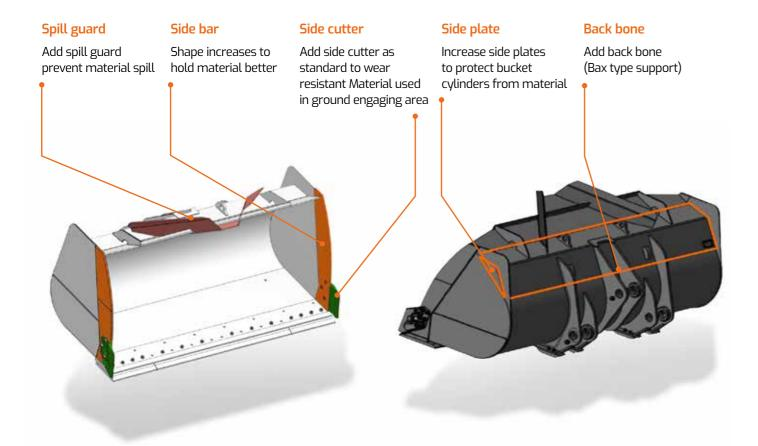


25

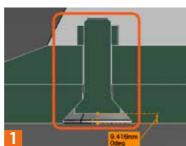
Minimum **Downtime** 

# **ATTACHMENTS**

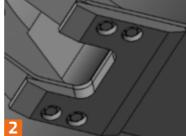
Aggregate bucket is the most commonly used bucket in the construction equipment market and is designed mainly for use in heavy construction but also used in low density mining and quarry application.







PLOW BOLT FOR CHANGEABLE PARTS New plow bolt will be applied on tooth adaptor and cutting edge



CHAHGEABLE BOTTOM PLATES

Operator can change wear plate easily







**BUCKETS** 

**General Purpose** 

**Light Material** 

V-Shape Rock

	DLGP25	DLLM25	-
WEIGHT (kg)	965	1,300	-
CAPACITY (m³)	2.4	3.0	-





#### **QUICK COUPLER**

	DLQC25
WEIGHT (kg)	390







#### **PALLET FORK**

	DLPF25
WEIGHT (kg)	1,025
LENGTH (inch)	60
OPERATING WIDTH (mm)	450~2,030





#### General Purpose

General purpose grappies is an all-round grapple for handling and sorting entire trees or for grabbing single stem.



# Tropical

tropical timber grapples are very wide with two separate clamping arms to hold large, heavy items securely. principally intended for handling large diameter and high density tropical type timbers.



27

#### Sorting

sorting type grapple has relatively long and straight tines so the grapple can be easilty filled when loading from stacks or sorting bunkers. Both the Unloading and the sorting grapple can be fitted with a hydraulic heel/kick out.

١	_0	G	GF	R	P	P	LE

	General Purpose	Tropical	Sorting
WEIGHT (kg)	1,500	1,700	1,500
LOG DIA. Ø (mm)	315	1,000	1,300

# **TECHNICAL SPECIFICATION**

#### **ENGINE**

The high performance Develon D1146 6 cylinder, direct injection, turbo charged, air-air intercooler engine offers low fuel consumption and low exhaust emissions, which are well below the requirements of the Phase II legislation

-GROSS SAE J1995

#### **Rated Power**

127 kW(169 HP) @ 2,200 rpm (SAE J1995, gross)

#### Max Torque

70 kgf.m (687 N.m) @ 1,300 rpm

#### Displacement

8,710 cc (531 cu.in)

#### Bore x stroke

ø 111 x 139 mm

3 stages Air cleaner including a very efficent pre-cleaner, main and safety elements.

#### **Battery**

System voltage : 24 V Quantity : 12 V x 2 Capacity (AMP) : 100 Ah

#### Starter power

24 V / 6.0 kW

#### Alternator output

24 V / 80 A

#### **AXLES**

The front and rear axles with planetary hub reductions are built on the base of very reputed components. Fitted as standard, the front and rear limited slip differentials, ensure the traction is optimal in all circumstances.

#### Type

Fully floating planetary-type

#### Limited slip Differential (front and rear)

30 %

#### Oscillation angle

+/- 11°

#### **Brake**

Dual circuit multi-plate wet discs.

Hydraulic actuation with pump and accumulator. The sintered metal brake discs extended discs service intervals: increased three times.

A spring applied and hydraulically released parking brake is mounted on the transmission shaft.

#### **TRANSMISSION**

"Full Power Shift" transmission. It can be used in manual or automatic modes.

This transmission is based on components having excellent worldwide reputations. It is equipped with a modulation system allowing soft gear shifting and inversion of travel direction. Safety devices also protect the transmission of bad operations.

The gear and direction shifting is operated by a single lever to the left of the steering wheel. A travel direction control is also mounted on the hydraulic joystick. (Optional) The transmission can be de-clutched by the operation of

The transmission can be de-clutched by the operation of brake pedal to increase the power available to the hydraulic pumps.

A safety device prevents the starting of the engine when not in neutral.

#### Torque converter

Type: Single stage, one phase,

Stall ratio: 3.01

#### Travel speed, kph

Forward : 7.1 · 11.9 · 23.4 · 36.4 (1/2/3/4) Reverse : 7.5 · 12.5 · 24.5 (1/2/3)

#### HYDRAULIC SYSTEM

The hydraulic system uses tandem vane pumps with automatic wear compensation.

Pilot actuation with standard single lever. Automatic arm kick-out is standard.

All of hydraulic lines are equipped with special seals (ORFS)

#### Max flow main

268 / 140 / 42 **l**/min (70.8 /37.0 /11.1 gal/min)

#### **Working Pressure**

200 bars

#### Pressure of the pilot circuit

35 hard

#### Filtration capacity on the return line

10 microns

#### Loading cycles time

Lifting speed (loaded) : 5.7 seconds Dumping speed (loaded) : 1.3 seconds Lowering speed (empty) : 3.5 seconds

#### **OPERATOR'S CABIN**

The modular cabin allows excellent visibility in all directions. The optimal ventilation is obtained by numerous ventilation outlets. Touch buttons control the air re-circulation air conditioning and heating systems. The air of the cabin is filtered.

All necessary information for the operator are centralized in front of operators.

The main functions are actuated via switches located on a console at the right of the operator. Generous storage places are well located. The cabin, mounted on viscous element and equiped with an air suspended seat, offers a better comfort for the operator.

#### Access door:1

#### Emergency exits: 2

The cabin conforms ROPS ISO 3471 and FOPS: ISO 3449

#### **Guaranteed external noise level Lwa** (following ISO 6395) 108 dB(A)

#### Guaranteed internal of cabin noise level Lpa

(following ISO 6396) 74 dB(A)

#### **STEERING**

The steering system is a load sensing type with a flow amplifier and a priority valve.

#### Steering angle

40°

#### Oil flow

140 l /min(32 gal/min) @ 2,200 rpm, high

#### Working pressure

180 bars

#### Steering cylinders (2)

bore x stroke :70 x 425 mm

Emergency steering system with hydraulic pump driven by electric motor. (Optional)

#### LIFTING SYSTEM

The lifting system with two cylinders and Z configuration is designed for the toughest jobs. The breakout force is very important and the bucket movements are fast.

The bucket angles are well kept in good positions on all the range of bucket movement.

#### Lifting cylinders (2)

bore x stroke: 140 x 790 mm

#### Bucket cylinders (1)

bore x stroke : 160 x 515 mm

#### **MAINTENANCE**

Maintenance is easy due to excellent access.
The radiator fan swivels to aid cleaning.
The transmission is electronically controlled. An error coding system allows easy diagnosis of the systems and proper intervention

**Engine (oil)** - 21 ℓ (5.5 US gal)

**Radiator (cooling liquid)** - 32.7  $\ell$  (8.6 US gal) **Fuel** - 235  $\ell$  (61.7 US gal)

**Hydraulic oil -** 140 ℓ (36.8 US gal) - ST

**Gear box and torque converter** - 40  $\ell$  (10.5 US gal)

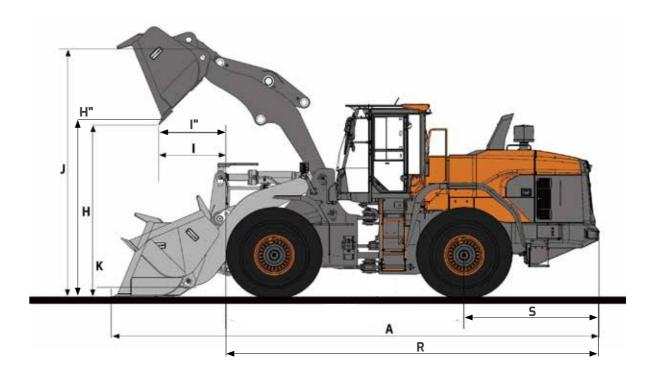
Front axle - 35  $\ell$  (9.2 US gal) Rear axle - 23  $\ell$  (6.0 US gal)

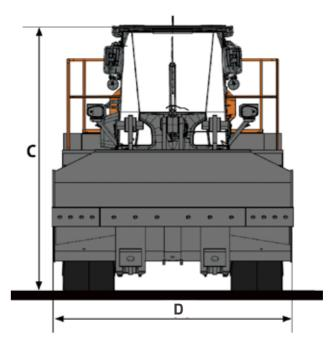
# **OPERATIONAL DATA**

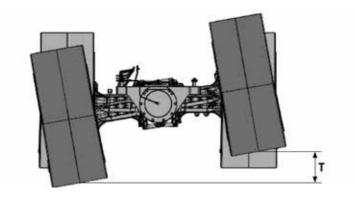
BUCKET TYPE BUCKET MOUNT			General purpose			
			PIN ON	PIN ON	PIN ON	High Lift
Configuration		Teeth	Bolt-on edge	Teeth	Bolt-on edge	Arm
	m³	2.4	2.5	3.0	3.1	
D	mm	2,740	2,740	2,838	2,838	
	kN	120	111	102	95	
	kg	11,029	10,776	10,639	10,484	-1,725
	kg	9,722	9,499	9,378	9,241	-1,519
H(H")	mm	2,715	2,795	2,600	2,680	+450
I(I")	mm	1,145	1,075	1,260	1,190	-45
	mm	685	785	535	635	+30
	mm	1,490	1,455	1,560	1,520	+420
	mm	75	70	75	70	65
J	mm	3,850	3,850	3,850	3,850	+450
К	deg	48	48	48	48	51
М	deg	59	59	59	59	61
	deg	42	42	42	42	43
	deg	59	59	59	59	58
	deg	65	65	65	65	60
	deg	64	64	64	64	63
L	deg	48	48	48	48	45
Q	mm	6,125	6,070	6,195	6,165	+179
Т	mm	389	389	389	389	389
5	mm	1,907	1,907	1,907	1,907	2082
R	mm	6,267	6,267	6,267	6,267	+571
А	mm	7,575	7,470	7,739	7,634	+396
			1	l	l	
	H(H")  I(I")  K  M  C  Q  T  S  R	D   mm   kN   kg   kg   kg   mm   mm   mm   mm   mm	m³ 2.4  D mm 2,740  kN 120  kg 11,029  kg 9,722  H(H') mm 2,715  I(l') mm 1,145  mm 685  mm 1,490  mm 75  J mm 3,850  K deg 48  M deg 59  deg 42  deg 59  deg 65  deg 64  L deg 64  L deg 48  Q mm 6,125  T mm 389  S mm 1,907  R mm 6,267	Vinit         Teeth         Bolt-on edge           m³         2.4         2.5           D         mm         2.740         2.740           lm         2.740         111         111           lm         kg         11,029         10,776           lm         kg         9,722         9,499           l(l")         mm         2,715         2,795           l(l")         mm         1,145         1,075           mm         1,490         1,455           mm         75         70           lm         3,850         3,850           lm         48         48           lm         deg         59         59           lm         deg         59         59           lm         deg         65         65           lm         deg         64         64           lm         6,125         6,070           lm         3,89         389           lm         1,907         1,907           lm         6,267         6,267	Vinit         Teeth         Bolt-on edge         Teeth           m³         2.4         2.5         3.0           D         mm         2.740         2.838           kN         120         111         102           kg         11.029         10.776         10.639           kg         9.722         9.499         9.378           H(H*)         mm         2.715         2.795         2.600           I(I*)         mm         1.145         1.075         1.260           mm         1.490         1.455         1.560           mm         1.490         1.455         1.560           mm         75         70         75           J         mm         3.850         3.850         3.850           K         deg         48         48         48           M         deg         59         59         59           deg         62         42         42         42           deg         65         65         65           deg         64         64         64           L         deg         48         48         48	Pin On

<sup>1)</sup> Measured to the tip of the bucket teeth

# **DIMENSIONS**







# STANDARD EQUIPMENT

#### STANDARD EOUIPMENT

#### **Engine**

- · DEVELON D1146 engine
- · Air cleaner Double element cartridge + Cyclone filteration in prior stage
- · Fuel filter Main fuel filter and fuel pre-filter with water separator
- · External drains for engine oil and coolant changes
- · Hydraulic radiator fan

#### Hydraulic System

- · Hydraulic control valve 2 spool
- · Hydraulic main pump Triple tandem vane
- · Hvdraulic control levers
- · Boom kick out Automatic
- · Bucket return to dig Automatic

#### **Cabin and Interior**

- · 12V power socket
- · Double filtered air cab
- · Air conditioner and heater with recirculation function
- · Dual Cup holder
- · USB Charging Port
- · Tinted glasses
- · Sunglass Case
- · Floor mat
- · AM/FM Radio + MP3(USB)
- · Windshield washer front and rear
- · Windshield wipers front and rear
- · Cigarette lighter
- · Multiple storage compartments
- · Front/Rear Sun visor
- · Glass antenna
- · Seat Mechnical suspention
- · ROPS cabin ISO 3471
- · FOPS cabin ISO 3449
- · Adjustable steering column
- · Rear view mirrors Interior 1
- · Rear view mirrors Exterior 2

\* Standard specification and options may vary by country.

\*\* Specification is subject to change without prior notice for quality enhancement.

#### **Eletrical and lighting**

- · Working light Front 2 + Rear 2
- · Driving light Low and high beams
- · Tail indicators Stop, reversing lights
- · Reversing alarm

- · Self-diagnostic system

#### Linkage

· Z-bar loader linkage

#### Drivetrain and Brake system

- · Gear shift switch Manual, Auto 1-4, Auto 2-4
- · Kickdown and travelling direction selection
- Starting safety system
- · Dual service brake pedals
- · Parking brake Electrical, hydraulic

#### Steering system

#### External equipment

- · Battery cut-off switch

- · Electric horn
- · Alternator 24V, 80A

- · Dual brake circuits with accumulator
- · Secondary brake system
- · Differential Limited slip

· Load sensing steering system

Fender

#### **OPTIONAL EQUIPMENT**

Some of these optional equipments may be standard in some markets. Some of these optional equipments cannot be available on some markets. You must check with the local Develon dealer to know about the availability or to release the adaptation following the needs of the application.

**OPTIONAL EQUIPMENT** 

#### Hydraulic System

- · Hydraulic Oil VG32 Cold Weather
- · Hydraulic Oil VG46 Normal Weather
- · Hydraulic Oil VG68 Tropical Weather
- · Hydraulic control valve 3 spool
- · Load isolation system (LIS)
- · Hydraulic control levers Mono
- · Hydraulic control levers FNR
- · Automatic reverse Fan
- · Quick coupler port and switch

#### **Cabin and Interior**

- · Seat Air suspention with heater
- · Camera Rear view
- · Rear Sun Visor

#### **Eletrical and lighting**

- · License lamp
- · Beacon Rotating
- · LED working lamp
- · Heated side mirrors

#### Linkage

· Z-bar high lift loader linkage

#### Drivetrain and Brake system

- · LSD Differential
- Thermostat

#### Steering system

· Emergency steering pump

#### External equipment

- · Fender Full fender + rubber protector
- · Fender Rubber protector
- · Wheel chocks
- · Anti-noise Kit
- · Additional counterweight 0.3 ton
- · Tool Kit